

# Three is really a charm

Philips TLED FlexFit (Type A+B) T8 color selectable lamps take flexible installation to a whole new level with CCT selectable and 3 installation options. The lamp can be installed as a plug-and-play (UL Type A), a double-ended or single-ended ballast bypass (UL Type B). Combined with the ability to select one of five color temperatures and a single FlexFit lamp can take the place of 15 standard lamps.

### **Benefits**

- One lamp, 15 solutions
   5 CCTs, 3 installation methods
- One lamp, 5 colors
   Use the switch to select one of
   5 CCTs (3000, 3500, 4000, 5000 & 6500K)
- Lifetime Delivered
  Average life rating of 50,000 hrs²
- Reduced warehousing
  Uses 97% less warehouse space
  than carrying individual lamps<sup>3</sup>

### **Features**

- Full-length illumination Maximize illumination with small end-caps
- Light quality and performance Predictability delivers consistent light output with no flicker
- Proven, reliable
   Brand with over 120-year history
- Available in 3 lengths 2ft, 3ft & 4ft
- 1. For proper operation shunting of un-shunted sockets is required. See installation guide for details
- 2. LED lifetime means the length of time (in hours) until half of the LED light sources maintain at least 70% of their initial lumen output (B50, L70).
- 3. Savings based on reducing 15 SKUs to 1

# Philips FlexFit selectable TLED lamps

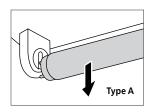
### Ordering, electrical and technical data (Subject to change without notice)

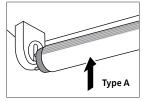


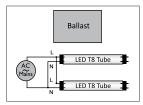
	) No. (12nc)	Description	Base	Watts (W)	Lumens (lm)	Volts (V)	CRI (min)	ССТ (K)	Lifetime <sup>1</sup> (hrs)	DLCID	MIL (in)	Beam Angle	
Philips FlexFit selectable TLED lamps													
588624	929003794504	7.5T8/COR/24-5CCT/FF11/G/DIM 25/1	G13	7.5	1100	1100	82	- 3000/3500/ - - 4000/5000/6500 -	50000	S-KG25BR	24	240	25
588632	929003794604	10.5T8/COR/36-5CCT/FF15/G/DIM 25/1	G13	10.5	1500	1500	82		50000	S-V0S96M	36	240	25
588640	929003794704	12T8/COR/48-5CCT/FF18/G/DIM 25/1	G13	12	1800	1800	82		50000	S-SR7DNJ	48	240	25

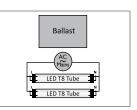
<sup>1.</sup> Tested to B50 L70 requirement. LED lifetime means the length of time (in hours) until half of the LED light sources maintain at least 70% of their initial lumen output (B50, L70). Lamps rated 15,000 hours is in an enclosed fixture. Life rating is 25,000 in an unenclosed. Warranty is based off of 15,000 hour claim.

#### **Installation Flexibility**





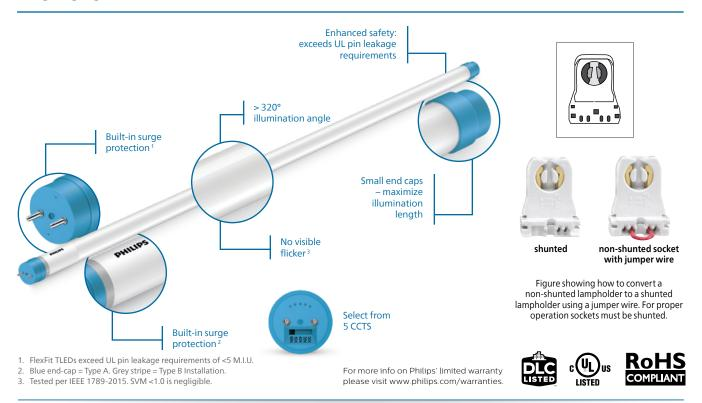




Type B Single-ended

Type B Double-ended

## **Design highlights**



© 2024 Signify Holding. All rights reserved. The information provided herein is subject to change, without notice. Signify does not give any representation or warranty as to the accuracy or completeness of the information included herein and shall not be liable for any action in reliance thereon. The information presented in this document is not intended as any commercial offer and does not form part of any quotation or contract, unless otherwise agreed by Signify.



Signify North America Corp. 400 Crossing Boulevard, Bridgewater, NJ 08807 Telephone 800-555-0050 Signify Canada Ltd. 281 Hillmount Road, Markham, ON, Canada L6C 2S3 Telephone 800-668-9008

Philips and the Philips Shield Emblem are registered trademarks of Koninklijke Philips N.V. All other trademarks are owned by Signify Holding or their respective owners.